




Customised corrugated products for your home and garden. Locally made for New Zealand conditions.





made for you

Water storage is no longer out of reach for people with small or difficult to access properties.

Custom made to fit your space, the iconic corrugated steel of our tanks is not only fire resistant, but has a virtually unlimited lifetime.

And after a long and useful life, our tanks can be completely recycled. They are good for you and great for the environment.

made to measure

Our products are available in a range of colours and because we're local, they can be custom-made to fit your space*.



Garden beds

Customised garden beds made from high strength steel, with an internal food grade polymer lining for long life protection. Our raised garden beds are easy to install, can be fitted anywhere in your garden.

Our joins are machine riveted, engineered and tested to support the weight of soil and the top edge of our raised garden beds has been formed over to ensure there are no sharp bits.

Your garden bed has a five year structural warranty and is delivered ready to use, with no assembly required. Garden beds are available on request for our South Island customers but will have a longer lead-time as they are supplied from Auckland.



Tanksalot sheds

Tanksalot sheds are built tough for New Zealand conditions. Available in a range of colours, our sheds are custom made to fit any space in your garden.

Ideal for storing garden tools, kid's bikes and outdoor summer toys, Tansalot® sheds are easy to install and once in place you can choose to either fix the shed to a floor or pour a concrete base inside.

*Tanksalot sheds and garden beds are not stocked in the South Island, but are available on request.

made to save

We work with you to design smart solutions that will reduce your water consumption and save you money.



Detention tanks

Intense rainfall can overwhelm Council stormwater networks', resulting in flooding and contamination. Stormwater detention tanks are designed to slow the release of water from your roof through a tank.

Most Councils now require all new developments and house extensions to have detention tanks. It's wise to check with your local Council before starting your project.



Retention tanks


Rainwater is a great source of water for your garden and can also be used in your home for laundry and toilets. The principle is simple, rainwater is collected from your roof and stored in a tank until you need it.

Rainwater retention tanks reduce water consumption, saving you money.

STEP ONE

choose your shape

It's important that you get the tank that best suits your needs. Our tanks are designed to fit perfectly into your space and lifestyle.









Slimline tanks

Built for narrow spaces, our slimline tanks fit nicely along the side of your home.

Our internal stainless steel cross-bracing is engineered into the tank for both strength and durability, with our new large slimline tanks available in 7,000, 8,000 and 10,000 litres.

Our slimline tank is the only style stocked in the South Island by the Freeman Group. Other tanks can be ordered, but have a longer lead-time.

Modline tanks

Our modline range has flat ends, creating a smaller footprint than our slimline tank.

Available in popular colours and sizes up to 10,000 litres, a modline tank can maximise your water storage in a tight space.

Round tanks

Round tanks are ideal for properties where space and access isn't an issue.

Our round tanks range in capacity from 500 to 24.000 litres.

Square tanks

Available in a range of popular colours and sizes, square tanks are cost effective.

These tanks save precious space and maximise the amount of water you can capture.

STEP TWO

choose your colour

Kiwi made water tanks using high quality Bluescope Steel. Made to measure to work with your space and give you the perfect fit.



Our tanks are available in popular colours, from traditional galvanised steel to a range of fashionable Colorbond® colours, the choice is yours.

The Colorbond® steel colour swatches shown have been reproduced to represent actual product colours as accurately as possible. However varying light conditions and limitations of the printing process may affect colour tones. Colorbond® colours are available as genuine or painted colours.

Give us a call on 09 427 5281 to chat about your project and discuss the Colorbond® colour that works with your home.

STEP THREE

choose your size





Slimline tanks are a great choice for tight spaces, allowing you to maximise the water storage capacity of the area available. Some of our most popular tank sizes are listed below:

2,000 litres*	3,000 litres*	5,000 litres*	7,000 litres+	
Width: 700mm	Width: 800mm	Width: 1150mm	Width: 1150mm	
Length: 1700mm	Length: 2200mm	Length: 2600mm	Length: 3300mm	
Height: 1860mm	Height: 1860mm	Height: 1860mm	Height: 2020mm	
Weight: 65kg	Weight: 90kg	Weight: 110kg	Weight: 145kg	
336 toilet flushes	509 toilet flushes	839 toilet flushes	1182 toilet flushes	
2 hours of hand watering	3 hours of hand watering	5 hours of hand watering	7 hours of hand watering	
25 washing machine loads	38 washing machine loads	62 washing machine loads	88 washing machine loads	
Slimline tanks stocked in the South Island				
1,000 litres slimline: .55 x 1.9 x	, ,	,	x 2.0 (width x length x height)	
2,000 litres slimline: .700 x 2.0	x 1.5 (width x length x height)	5,000 litres slimline: 1.1 x 2.5	2.0 (width x length x height)	

Modline tanks have flat ends, giving them a modern look and a smaller footprint than the equivalent capacity Slimline tank. Some of our most popular tank sizes are listed below (available on request for South Island customers).

2,000 litres+	3,000 litres+	4,000 litres+	5,000 litres+
Width: 800mm	Width: 800mm	Width: 800mm	Width: 800mm
Length: 1400mm	Length: 2000mm	Length: 2600mm	Length: 3200mm
Height: 2020mm	Height: 2020mm	Height: 2020mm	Height: 2020mm
Weight: 65kg	Weight: 80kg	Weight: 105kg	Weight: 130kg
336 toilet flushes	347 toilet flushes	668 toilet flushes	833 toilet flushes
2 hours of hand watering	3 hours of hand watering	4 hours of hand watering	5 hours of hand watering
25 washing machine loads	41 washing machine loads	50 washing machine loads	62 washing machine loads

It's important that you get the tank that best suits your particular needs. Tanksalot made to measure steel water tanks are designed to fit perfectly into your space and lifestyle.





Traditional round water tanks remain a popular choice, space permitting. Some of our most popular round tank sizes are listed below (available on request for South Island customers).

3,000 litres+	5,000 litres+	8,000 litres+	10,000 litres+
Height: 1860mm	Height: 1860mm	Height: 1860mm	Height: 1860mm
Diameter: 1700mm Weight: 80kg	Diameter: 2200mm Weight: 105kg	Diameter: 2600mm Weight: 145kg	Diameter: 3300mm Weight: 170kg
547 toilet flushes	879 toilet flushes	1402 toilet flushes	1775 toilet flushes
3 hours of hand watering 41 washing machine loads	5 hours of hand watering 65 washing machine loads	8 hours of hand watering 105 washing machine loads	10 hours of hand watering 133 washing machine loads

The square shape of these tanks gives these tanks a smaller footprint than the equivalent capacity Slimline or Modline tanks. Popular square tank sizes are listed below (available on request for South Island customers).

2,000 litres+	3,000 litres+	4,000 litres+	5,000 litres+
Width: 1100mm	Width: 1300mm	Width: 1500mm	Width: 1700mm
Height: 2020mm	Height: 2020mm	Height: 2020mm	Height: 2020mm
Weight: 65kg	Weight: 90kg	Weight: 105kg	Weight: 115kg
336 toilet flushes	509 toilet flushes	668 toilet flushes	960 toilet flushes
2 hours of hand watering 25 washing machine loads	3 hours of hand watering 38 washing machine loads	4 hours of hand watering 50 washing machine loads	5 hours of hand watering 72 washing machine loads

STEP FOUR

choose your fittings

You can suggest fitting locations when placing your order. Our standard fittings shown below can be attached for an easier installation.



Inlet 400mm inlet strainer with light guard in tank lid.



Outlet 25mm zinc outlet with watermarked brass ball valve fitted to the tank.



Overflow 90mm overflow with mosquito screen fitted to the tank wall.

Inlets	Outlets	Overflows	Positions
SLIMLINE 2 x 400mm inlet strainers with light guards. Positions A & C.	1 x 25mm fitted outlet with watermarked ball valve. Position 6.	2 x 90mm fitted overflows with mosquito screen. Positions 6 & 12.	12 A E B F 6 6
MODLINE 2 x 400mm inlet strainers with light guards. Positions A & C.	1 x 25mm fitted outlet with watermarked ball valve. Position 6.	2 x 90mm fitted overflows with mosquito screen. Positions 6 & 12.	12 E B F 6 6
ROUND 1 x 400mm fitted Inlet strainer with light guard. Position 12.	1 x 25mm fitted outlet with watermarked ball valve. Position 1.	1 x 90mm fitted overflow with mosquito screen. Position 12.	11 12 1 10 2 9 3 3 8 7 6 5
SQUARE 1 x 400mm fitted Inlet strainer with light guard. Position 12.	1 x 25mm fitted outlet with watermarked ball valve. Position 1.	1 x 90mm fitted overflow with mosquito screen. Position 12.	11 12 1 10 G A 2 9 G B 3 8 G D O 4

and accessories

Select from a range of accessories and including the Davey Pumps, filters and water monitors which can be built into your tank*.



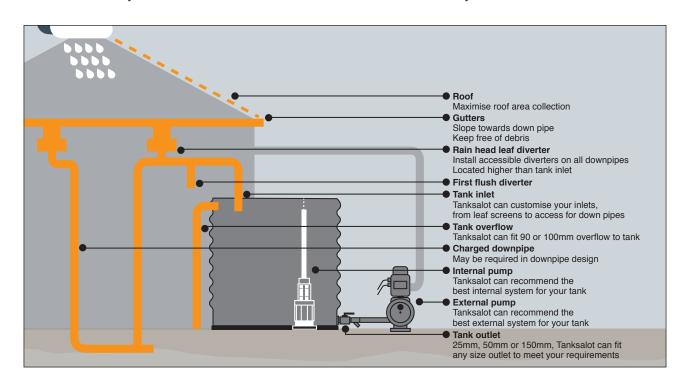
Davey water pumps
Davey offers a variety of water
pumps for every situation. Please
call us to discuss your needs.



Davey EVOII
A fully automated rain bank,
please ask us for specifications.



Davey TankSense When your livelihood depends on rainwater, being able to manage your tank water levels is critical.



made in new zealand

When it comes to water, it's important to get things right. That's where we come in.

Our products are customised, low maintenance, fire resistant, fully recyclable and come with a twenty year corrosion and ten year manufacturing warranty*.

^{*} Terms and conditions apply









For more detail call 03 307 0593, visit tanksalot.co.nz or roofing.co.nz